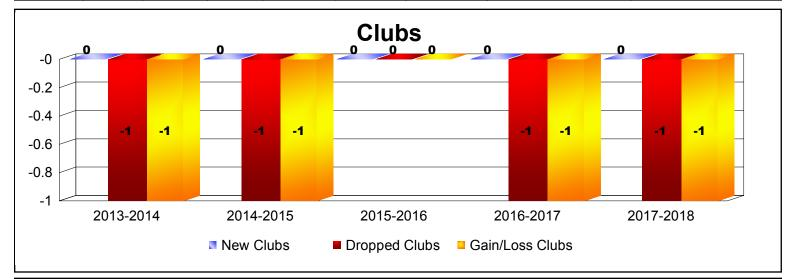
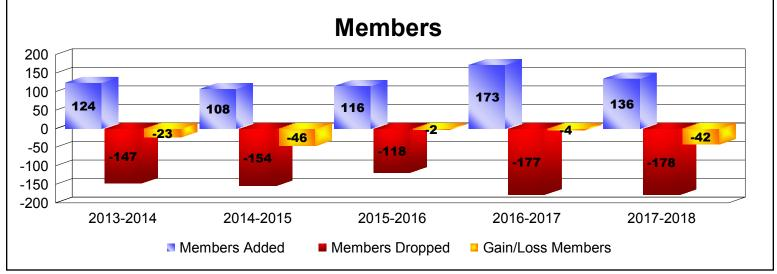
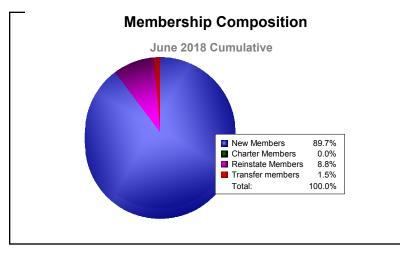
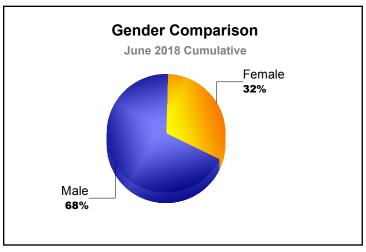
District 9 SW As of June 2018 Cumulative

Year	New Clubs	Dropped Clubs	Gain/ Loss Clubs	New Members	Charter Members	Reinstate Members	Transfer Members	Total Member Added	Total Members Dropped	Gain/ Loss Members
2013-2014	0	-1	-1	111	0	11	2	124	-147	-23
2014-2015	0	-1	-1	99	0	6	3	108	-154	-46
2015-2016	0	0	0	103	0	8	5	116	-118	-2
2016-2017	0	-1	-1	155	0	13	5	173	-177	-4
2017-2018	0	-1	-1	122	0	12	2	136	-178	-42
Average	0	-1	-1	118	0	10	3	131	-155	-23









MBR0065 Page 1 of 1 8/27/2018 9:24:20AM